

Reason: Post-results comment

SinterCast

Blow-out quarter reveals potential

- EPS growth 107% y-o-y
- '18e a catch-up year, decent growth ahead
- Operating leverage de-risks valuation

EPS growth 107% y-o-y highlights low variable costs

Q2 sales were SEK 26.8m, 11% higher than we expected. EBIT was SEK 20.9m, giving a margin of 41%. EPS was SEK 1.60, corresponding to a 107% improvement y-o-y. SinterCast announced its production numbers ahead of the report, with engine equivalents at a full-year speed of 2.7m while the number of sampling cups was 68,800, up 109% y-o-y. The report demonstrates that SinterCast has high operating leverage; SG&A only increased by SEK 1.4m q-o-q, while sales improved by SEK 10.2m. Since the company has no debt and pays little or no tax due to loss carry-forwards, EBIT filters through almost fully to the bottom line.

New programme starting in Q3

SinterCast announced a new high volume programme in July, which is expected to begin in Q3. As the programme ramps-up, we understand that the full-year speed will reach 3m engine equivalents, assuming that all projects perform well. The company's CEO, Steve Dawson, is targeting growth well-above 10% per annum over the next few years, although we predict slightly less than this for our forecast period. The historical five-year average is 8%, with a wide range from -13% to 33%. There is some upside risk to our estimates, considering that if you extrapolate the numbers from this quarter for a full year, the result would be higher than our forecast in 2020e. However, we remain on the conservative side, partly due to signs of a weakening automotive sector.

EV/EBIT high on 18e numbers, estimate risk on upside

SinterCast is a fairly expensive stock on 2018e numbers, trading at EV/EBIT 18.7x and P/E 21.3x, which corresponds to a significant premium compared with our capital goods peer group. Due to the company's high operating leverage, any additional sales increase is likely to have a significantly positive impact on the margin. As we mentioned above, we believe that the risk to estimates are rather on the upside, which limits the risk of a high valuation.

Lead analyst: Emmi Ostlund

Company-sponsored research

Not rated

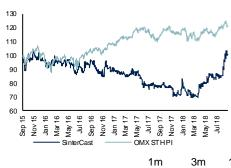
Estimate changes (%)

. .	,		
	2018e	2019e	2020e
Sales	6.8%	2.7%	6.6%
EBIT (rep)	25.5%	18.0%	28.7%
EPS (rep)	53.5%	47.5%	60.8%
Source: ABG Sundal Co	llier		
Share price (SEK)	10/09/2	018	92.2
Capital Goods, Swed	len		
SINT.ST/SINT SS			
MCap (SEKm)			654
MCap (EURm)			62.4
Net debt (EURm)			-7
No. of shares (m)			7.1
Free float (%)			75.0
Av. daily volume (k)			4.9

Next event Q3 report: 14 Nov

Performance

Source: FactSet



	1m	3m	12m
Absolute (%)	17.6	16.1	28.5
OMX STH PI (%)	0.2	3.8	7.6

SEKm	2016	2017	2018e	2019e	2020e
Sales	75	66	87	95	102
EBITDA	27	19	33	39	44
EBITDA margin (%)	36.3	29.3	38.4	40.9	42.7
EBIT adj	26	18	31	36	40
EBIT adj margin (%)	35.0	27.0	35.8	37.9	39.7
Pretax profit	26	18	30	36	40
EPS rep	3.78	2.62	4.33	5.09	5.71
EPS adj	3.78	2.62	4.33	5.09	5.71
Sales growth (%)	4.1	-13.0	32.7	9.6	6.9
EPS growth (%)	4.3	-30.6	65.2	17.5	12.1

	2018e	2019e	2020e
P/E (x)	21.3	18.1	16.1
P/E adj (x)	21.3	18.1	16.1
P/BVPS (x)	6.72	6.18	5.75
EV/EBITDA (x)	17.4	14.8	13.1
EV/EBIT adj (x)	18.7	15.9	14.1
EV/sales (x)	6.69	6.03	5.58
ROE adj (%)	33.6	35.6	36.9
Dividend yield (%)	4.2	5.0	5.4
FCF yield (%)	4.9	5.5	6.1
Net IB debt/EBITDA	-2.1	-2.0	-1.9

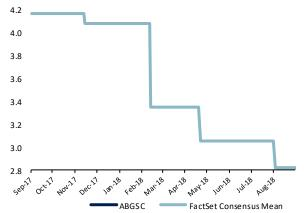
Opportunities

Increased focus on higher energy efficiency and lighter diesel engines. Increasing average vehicle size. Higher penetration of the truck and commercial vehicle segments.

Risks

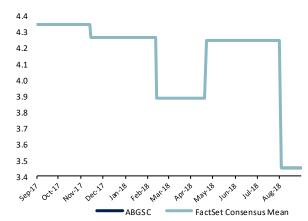
Automotive demand, and more specifically demand for larger passenger vehicles such as SUVs and pick-up trucks with diesel engines. Regulation relating to fossil fuels and diesel in particular poses risks to the business model

EPS estimate changes, 2018e, SEK



Source: ABG Sundal Collier, FactSet

EPS estimate changes, 2019e, SEK



Source: ABG Sundal Collier, FactSet

Quarterly sales and adj. EBIT, SEKm



Source: ABG Sundal Collier, Company data

Company description

SinterCast is a leading supplier of online process control technology and know-how for the reliable high-volume production of Compacted Graphite Iron (CGI). The material is lighter and stronger than traditional iron, which enables lower engine weight. The technology is used in diesel engines, primarily for larger passenger vehicles such as SUVs and pick-ups a well as commercial vehicles and offroad equipment.

SinterCast in a nutshell

SinterCast was founded in 1983 and listed on the Nasdaq in 1993. The company provides process control technology for high-volume production of Compacted Graphite Iron (CGI). CGI is used in diesel engines, mainly in larger passenger cars, as well as commercial vehicles and off-road equipment. The material is lighter and stronger than traditional iron, which enables lower engine weight and 20-30% higher energy efficiency.

SinterCast's process control system







Source: SinterCast

Business model

Sintercast's business model is built around the System 3000 system.

- 1. The hardware is sold or leased.
- 2. The system software is leased.
- 3. Sampling consumables (cups) are sold.
- 4. A licence fee is paid for every tonne of castings produced using the SinterCast technology.
- 5. Additional revenue is earned from spare parts, customer service, customer demonstrations and sales of test pieces.
- 6. The company has also expanded its offering to include traceability solutions for tracking ladles, moulds, and castings within the foundry.

The total actual production costs (sampling consumables plus production charges) depend on ladle size and replacement for casting for each foundry and each product. A typical engine block production line provides revenue of around EUR 40-50 per tonne of castings, representing EUR 2.00-2.50 for each engine equivalent of 50kg.

SinterCast's technology is used in 13 countries in 45 foundries for the production of more than 50 CGI components in sizes ranging from 2kg to 17 tonnes, all produced using the same process control technology. Another 15 foundries have installed process control systems for product development and R&D activities. The end users of the CGI components are vehicle manufacturers such as Aston Martin, Audi, Renault, and Scania.

The company reports four revenue segments; Series Production, Equipment, Engineering Service and Other. The Series Production segment accounts for ~90% of revenue, meaning that the others account for a relatively small part of the business.

Detailed quarterly results and forecast Q1'16-Q4'18e

	Q1'16	Q2'16	Q3'16	Q4'16	Q1'17	Q2'17	Q3'17	Q4'17	Q1'18	Q2'18	Q3'18e	Q4'18e
Net revenue	16.1	18.3	23.8	17.2	13.9	17.2	16.7	17.8	16.6	26.8	21.6	22.1
COGS	-3.2	-4.5	-5.4	-3.5	-3.1	-3.8	-4	-4.1	-3.4	-5.9	-4.6	-4.6
Gross profit	12.9	13.8	18.4	13.7	10.8	13.4	12.7	13.7	13.2	20.9	17.0	17.5
Sales cost	-4.8	-5.2	-4.4	-4.6	-5.0	-5.0	-4.4	-4.3	-4.8	-5.2	-5.1	-5.1
Administrative costs	-1.6	-1.6	-1.3	-1.5	-1.8	-1.4	-1.4	-1.7	-1.7	-2.0	-1.8	-2.0
R&D cost	-1.7	-2.0	-1.5	-2.7	-1.0	-1.9	-2.1	-2.3	-2.3	-3.0	-2.6	-2.6
Other income	0.0	0.0	0.0	-0.1	0.0	0.0	0.0	0.0	0.5	0.3	0.0	0.0
Other costs	-0.2	0.4	0.0	0.0	-0.2	-0.3	-0.1	0.0	0.0	0.0	0.0	0.0
EBIT	4.6	5.8	11.2	4.8	2.8	4.8	4.7	5.4	4.9	11.0	7.5	7.8
Net financials	0.1	-0.8	-0.2	0.3	0.2	-0.2	0.0	0.0	-0.8	-0.6	0.0	0.0
PTP	4.7	5.0	11.0	5.1	3.0	4.6	4.7	0.0	4.1	10.4	7.5	7.8
Tax	0.0	1.0	0.0	0.0	0.0	0.9	0.0	0.0	0.0	1.0	0.0	0.0
Profit for the period	4.7	6.0	11.0	5.1	3.0	5.5	4.7	5.4	4.1	11.4	7.5	7.8
EPS	0.66	0.85	1.55	0.72	0.42	0.78	0.66	0.76	0.58	1.61	1.05	1.10
Gross margin	80%	75%	77%	80%	78%	78%	76%	77%	80%	78%	79%	79%
EBIT margin	29%	32%	47%	28%	20%	28%	28%	30%	30%	41%	35%	35%
Production assumptions	<u>.</u>											
Sampling cups	36,100	46,800	50,900	35,000	28,700	32,900	40,600	42,400	32,500	68,800	45,000	47,000
Engine equivalents/year	2.1	2.2	2.0	2.2	2.0	2.2	2.0	2.2	2.5	2.7	2.7	2.8
Source: ABG Sundal Coll	ier, compa	ny data										

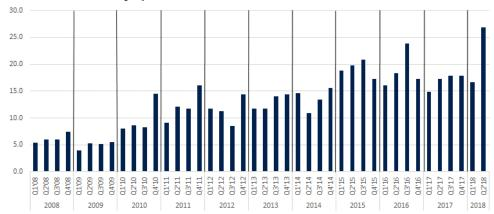
Detailed annual figures and forecast 2010-2020e

	2010	2011	2012	2013	2014	2015	2016	2017	2018e	2019e	2020e
Net revenue	39.4	49.0	45.9	51.9	54.5	72.4	75.4	65.6	87.0	95.4	102.0
COGS	-10.2	-14.2	-13.7	-14.6	-18.2	-17.0	-16.6	-15	-18.5	-20.9	-22.2
Gross profit	29.2	34.8	32.2	37.3	40.8	55.4	58.8	50.6	68.5	74.5	79.8
Sales cost	-11.3	-14.4	-19.7	-18.2	-18.2	-20.1	-19	-18.7	-20.2	-20.5	-20.8
Administrative costs	-5.5	-6.6	-6.5	-6.4	-6.5	-6.3	-6	-6.3	-7.5	-7.9	-8.2
R&D cost	-4.5	-4.4	-5.5	-5.8	-6.5	-7.6	-7.9	-7.3	-10.5	-10.0	-10.3
Other income	0.0	2.2	0.5	0.4	0.6	0.0	0.5	0.0	0.8	0.0	0.0
Other costs	-0.7	0.0	0.0	0.0	0.0	-1.1	0.0	-0.6	0.0	0.0	0.0
EBIT	7.2	11.6	1.0	7.3	10.2	20.3	26.4	17.7	31.1	36.1	40.5
Net financials	1.4	-0.5	1.0	0.2	1.3	4.6	-0.6	0	-1.4	0.0	0.0
PTP	8.6	11.1	2	7.5	11.5	24.9	25.8	17.7	29.7	36.1	40.5
Tax	8.0	3.4	-5.7	0.6	0.9	0.8	1.0	0.9	1.0	0.0	0.0
Profit for the period	16.5	14.5	-3.7	8.1	12.3	25.2	26.8	18.6	30.7	36.1	40.5
EPS	2.37	2.08	-0.53	1.14	1.73	3.55	3.78	2.62	4.33	5.09	5.71
Sales growth		24%	-6%	13%	5%	33%	4%	-13%	33%	10%	7%
EPS growth		-12%	-125%	-316%	52%	105%	6%	-31%	65%	18%	12%
Gross margin	74%	71%	70%	72%	75%	77%	78%	77%	79%	78%	78%
EBIT margin	18%	24%	2%	14%	19%	28%	35%	27%	36%	38%	40%
Production assumptions											
Sampling cups	102,650	138,200	102,400	118,500	133,000	153,000	168,800	144,600	193,300	216,698	232,645
Engine equivalents/year	1.04	1.41	1.35	1.50	1.76	2.08	2.13	2.10	2.65	2.89	3.10

Seasonality

The seasonality of the revenue is not completely clear-cut, but looking at the 10-year average, Q1 is the weakest (22%) and Q4 the strongest (29%).

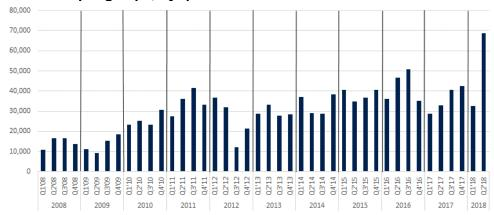
Total revenues, by quarter Q1'08-Q2'18



Source: ABG Sundal Collier, company data

Split between sampling cups and engine equivalents, the graphs show that they do not move in tandem on a quarter-by-quarter basis. Sampling cups have a higher variation with a revenue share range of 12-36%, compared with 22-30% for engine equivalents.

No. of sampling cups, by quarter Q1'08-Q2'18



Source: ABG Sundal Collier, company data

Full-year engine equivalents, by quarter Q1'10-Q2'18



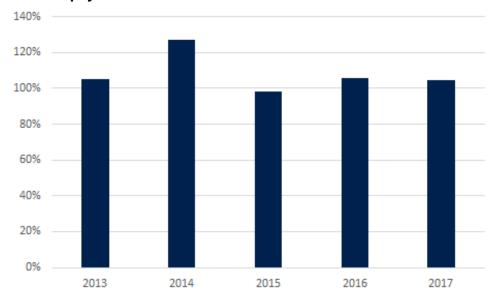
Balance sheet

SinterCast has been debt-free since 2010. The company does not have a significant investment need, nor is it targeting any M&A activity. We doubt, therefore, that it will take up new debt during our forecast period.

Dividend policy

There is no specific pay-out ratio target. However, in the past 5 years it has averaged 108% and ranged between 98-127%. As long as the company is performing well, the ratio fluctuates mostly with the R&D need and we do not expect this to change significantly in the forecast period.

Dividend pay-out ratio



Income Statement (SEKm)	Q1 2017	Q2 2017	Q3 2017	Q4 2017	Q1 2018	Q2 2018	Q3 2018e	Q4 2018e
Sales	14	17	17	18	17	27	22	22
COGS	-3	-4	-4	-4	-3	-6	-5	-5
Gross profit	11	13	13	14	13	21	17	17
Other operating items	-8	-8	-8	-8	-8	-9	-9	-9
EBITDA	3	5	5	6	6	12	8	8
Depreciation on tangibles	-0	-0	-1	-0	-1	-1	-1	-1
Depreciation on intangibles	0	0	0	0	0	0	0	0
EBITA	3	5	5	5	5	11	7	8
Goodwill impairment charges	0	0	0	0	0	0	0	0
Other impairment and amortisation	0	0	0	0	0	0	0	0
EBIT	3	5	5	5	5	11	7	8
Interest Net	0	-0	0	0	-1	-1	0	0
Other financial items	0	0	0	0	0	0	0	0
Associated income	0	0	0	0	0	0	0	0
Other EO items	0	0	0	o	0	0	0	0
Pretax profit	3	5	5	5	4	10	7	8
Tax	0	1	0	o	0	1	0	0
Net profit	3	6	5	5	4	11	7	8
Minority interest	0	0	0	o	0	0	0	0
Net profit discontinued	0	0	0	o	0	0	0	0
Net profit to shareholders	3	6	5	5	4	11	7	8
EPS	0.42	0.78	0.66	0.76	0.58	1.61	1.05	1.10
EPS Adj	0.42	0.78	0.66	0.76	0.58	1.61	1.05	1.10
Total extraordinary items after tax	0	0	0	0	0	0	0	0
Tax rate (%)	o	19.6	0	o	Ö	9.6	0	o
Gross margin (%)	77.7	77.9	76.0	77.0	79.5	78.0	78.7	79.1
EBITDA margin (%)	22.3	29.7	31.1	32.6	33.1	42.9	37.3	37.8
EBITA margin (%)	20.1	27.9	28.1	30.3	29.5	41.0	34.6	35.2
EBIT margin (%)	20.1	27.9	28.1	30.3	29.5	41.0	34.6	35.2
Pretax margin (%)	21.6	26.7	28.1	30.3	24.7	38.8	34.6	35.2
Net margin (%)	21.6	32.0	28.1	30.3	24.7	42.5	34.6	35.2
Growth rates Y/Y	Q1 2017	Q2 2017	Q3 2017	Q4 2017	Q1 2018	Q2 2018	Q3 2018e	Q4 2018e
Sales growth (%)	-13.7	-6.0	-29.8	3.5	19.4	55.8	29.1	24.1
EBITDA growth (%)	-36.7	-16.4	-54.4	16.0	77.4	125.5	54.7	43.8
EBIT growth (%)	-39.1	-17.2	-58.0	12.5	75.0	129.2	58.8	43.9
Net profit growth (%)	-36.2	-8.3	-57.3	5.9	36.7	107.3	58.8	43.9
EPS growth (%)	-36.2	-8.3	-57.3	5.9	36.7	107.3	58.8	43.9
Adj earnings numbers	Q1 2017	Q2 2017	Q3 2017	Q4 2017	Q1 2018	Q2 2018	Q3 2018e	Q4 2018e
EBITDA Adj	3	5	5	6	6	12	8	8
EBITDA Adj margin (%)	22.3	29.7	31.1	32.6	33.1	42.9	37.3	37.8
EBITA Adj margin (76)	3	29.7 5	51.1	-	55. i	42.9 11	37.3 7	8
EBITA Adj margin (%)	20.1	27.9	28.1	20.2	29.5	41.0		35.2
EBIT Adj Margin (%)				30.3			34.6 7	
•	3	5 27.0	5 20 1	5	5 20.5	11		8 25.2
EBIT Adj margin (%)	20.1	27.9	28.1	30.3	29.5	41.0	34.6	35.2
Pretax profit Adj	3	5	5	5	4	10	7	8
Net profit to abarahaldara Adi	3	6	5	5	4	11	7	8
Net profit to shareholders Adj	3	6	5	5	4	11	7	8
Net Adj margin (%)	21.6	32.0	28.1	30.3	24.7	42.5	34.6	35.2

Income Statement (SEKm)	2011	2012	2013	2014	2015	2016	2017	2018e	2019e	2020e
Sales	49	46	52	55	72	75	66	87	95	102
COGS	-14	-14	-15	-18	-17	-17	-15	-19	-21	-22
Gross profit	35	32	37	36	55	59	51	69	75	80
Other operating items	-22	-30	-29	-25	-34	-31	-31	-35	-36	-36
EBITDA	13	2	8	11	21	27	19	33	39	44
Depreciation on tangibles	-1	-1	-1	-1	-1	-1	-2	-2	-3	-3
Depreciation on intangibles	0	0	0	0	0	0	0	0	0	0
EBITA	12	1	7	10	20	26	18	31	36	40
Goodwill impairment charges	0	0	0	0	0	0	0	0	0	0
Other impairment and amortisation	0	0	0	0	0	0	0	0	0	0
EBIT	12	1	7	10	20	26	18	31	36	40
Interest Net	-1	1	0	1	5	-1	0	-1	0	0
Other financial items	0	0	0	0	0	0	0	0	0	0
Associated income	0	0	0	0	0	0	0	0	0	0
Other EO items	0	0	0	0	0	0	0	0	0	0
Pretax profit	11	2	8	12	25	26	18	30	36	40
Tax	3	-	1	1	1	1	1	1	0	0
Net profit	15	-4	8	12	26	27	19	31	36	40
Minority interest	0	0	0	0	0	0	0	0	0	0
Net profit discontinued	0	0	0	0	0	0	0	0	0	0
Net profit to shareholders	15	-4	8	1 2	26	2 7	19	31	36	40
EPS	2.08	-0.53	1.14	1.75	3.62	3.78	2.62	4.33	5.09	5.71
EPS Adj	2.08									
		-0.53	1.14	1.75	3.62	3.78	2.62	4.33	5.09	5.71
Total extraordinary items after tax	0	0	0	0	0	0	0	0	0	0
Tax rate (%)	30.6	285.0	8.0	7.8	3.2	3.9	5.1	3.4	0	0
Gross margin (%)	71.0	70.2	71.9	66.6	76.5	78.0	77.1	78.7	78.1	78.2
EBITDA margin (%)	25.9	4.4	15.6	20.2	29.1	36.3	29.3	38.4	40.9	42.7
EBITA margin (%)	23.7	2.2	14.1	18.7	28.0	35.0	27.0	35.8	37.9	39.7
EBIT margin (%)	23.7	2.2	14.1	18.7	28.0	35.0	27.0	35.8	37.9	39.7
Pretax margin (%)	22.7	4.4	14.5	21.1	34.4	34.2	27.0	34.2	37.9	39.7
Net margin (%)	29.6	-8.1	15.6	22.8	35.5	35.5	28.4	35.3	37.9	39.7
Growth rates Y/Y	2011	2012	2013	2014	2015	2016	2017	2018e	2019e	2020e
Sales growth (%)	24.4	-6.3	13.1	5.0	32.8	4.1	-13.0	32.7	9.6	6.9
EBITDA growth (%)	58.8	-84.3	305.0	35.8	91.8	29.9	-29.9	73.9	16.8	11.7
EBIT growth (%)	61.1	-91.4	630.0	39.7	99.0	30.0	-33.0	75.9	16.0	12.1
Net profit growth (%)	-12.7	-125.5	318.9	53.1	107.3	4.3	-30.6	65.2	17.5	12.1
EPS growth (%)	-12.7	-125.4	316.1	53.1	107.3	4.3	-30.6	65.2	17.5	12.1
Profitability	2011	2012	2013	2014	2015	2016	2017	2018e	2019e	2020e
ROE (%)	16.6	-4.3	10.0	14.3	28.3	28.4	20.5	33.6	35.6	36.9
ROE Adj (%)	16.6	-4.3	10.0	14.3	28.3	28.4	20.5	33.6	35.6	36.9
ROCE (%)	84.7	7.3	63.8	92.7	141.5	156.7	84.7	126.7	135.4	144.3
ROCE Adj(%)	84.7	7.3	63.8	92.7	141.5	156.7	84.7	126.7	135.4	144.3
ROIC (%)	110.6	-13.5	68.9	100.0	146.0	162.7	89.0	131.0	135.4	144.3
ROIC Adj (%)	110.6	-13.5	68.9	100.0	146.0	162.7	89.0	131.0	135.4	144.3
Adj earnings numbers	2011	2012	2013	2014	2015	2016	2017	2018e	2019e	2020e
EBITDA Adj	13	2	8	11	21	27	19	33	39	44
EBITDA Adj margin (%)	25.9	4.4	15.6	20.2	29.1	36.3	29.3	38. <i>4</i>	40.9	42.7
EBITA Adj	12	1	7	10	20	26	18	31	36	40
EBITA Adj margin (%)	23.7	2.2	14.1	18.7	28.0	35.0	27.0	35.8	37.9	39.7
EBIT Adj	12	1	7	10	20	26	18	31	36	40
EBIT Adj margin (%)	23.7	2.2	14.1	18.7	28.0	35.0	27.0	35.8	37.9	39.7
Pretax profit Adj	11	2	8	12	25	26	18	30	36	40
Net profit Adj	15	-4	8	12	26	27	19	31	36	40
Net profit Adj	15	-4	8	12	26	27	19	31	36	40
Net Adj margin (%)	29.6	-8.1	15.6	22.8	35.5	35.5	28.4	35.3	37.9	39.7
iver Auj margin (70)	23.0	-O. I	10.0	22.0	30.0	55.5	20.4	35.3	31.3	33.1

Cash Flow Statement (SEKm)	2011	2012	2013	2014	2015	2016	2017	2018e	2019e	2020e
EBITDA	13	2	8	11	21	27	19	33	39	44
Net financial items	-1	1	0	1	5	-1	0	-1	0	0
Paid tax	0	0	0	0	0	0	0	1	0	0
Non-cash items	-0	2	-7	4	-5	2	2	0	0	0
Cash flow before change in WC	12	5	2	16	21	29	21	33	39	44
Change in WC	2	-1	6	-5	0	-2	-2	-2 25	-1 20	-1
Operating cash flow	13 -0	4 -2	8 -1	11 -1	21 -2	27 -3	19 -4	35 -3	39 -3	44 -4
CAPEX tangible fixed assets CAPEX intangible fixed assets	-0 0	0	0	0	-2 0	-s 0	0	-s 0	-3 0	- - 4
Acquisitions and disposals	0	0	0	0	0	0	0	0	0	0
Free cash flow	13	2	8	10	20	24	15	32	36	40
Dividend paid	-7	-7	-9	-16	-25	-28	-19	-20	-28	-33
Share issues and buybacks	0	0	0	0	0	0	0	0	0	0
Other non cash items	8	-12	14	4	9	3	-10	-4	-1	-1
Decrease in net IB debt	14	-17	13	-2	4	-1	-14	8	7	6
Balance Sheet (SEKm)	2011	2012	2013	2014	2015	2016	2017	2018e	2019e	2020e
Goodwill	0	0	0	0	0	0	0	0	0	0
Indefinite intangible assets	2	2	2	2	4	5	8	7	7	7
Definite intangible assets	0	0	0	0	0	0	0	0	0	0
Tangible fixed assets	0	2	2	2	2	2	2	3	3	4
Other fixed assets	33	28	29	30	30	32	33	34	34	34
Fixed assets	36	32	32	34	36	39	42	44	44	45
Inventories	4	4	4	4	4	4	4	6	7	7
Receivables	12	12	11	15	18	19	18	22	24	26
Other current assets	0 48	0 35	0 48	0 45	0	0 45	0 30	0 37	0 45	0 51
Cash and liquid assets Total assets	40 100	83	46 95	45 97	48 106	45 108	95	109	45 120	129
Shareholders equity	93	78	95 85	88	93	96	86	97	106	114
Minority	0	0	0	0	0	0	0	0	0	0
Total equity	93	78	85	88	93	96	86	97	106	114
Long-term debt	0	0	0	0	0	0	0	0	0	0
Pension debt	0	0	0	0	0	0	0	0	0	0
Convertible debt	0	0	0	0	0	0	0	0	0	0
Deferred tax	0	0	0	0	0	0	0	0	0	0
Other long-term liabilities	0	0	0	0	0	0	0	0	0	0
Short-term debt	0	0	0	0	0	0	0	0	0	0
Accounts payable	7	5	10	8	13	12	9	12	14	15
Other current liabilities	0	0	0	0	0	0	0	0	0	0
Total liabilities and equity	100	83	95	97	106	108	95	109	120	129
Net IB debt	-81	-63	-77	-75	-78	-77	-63	-71	-79	-85
Net IB debt excl. pension debt	-81	-63	-77	-75	-78	-77	-63	-71	-79	-85
Capital invested	13	15	8	14	15	19	23	26	27	29
Working capital	10	11	5	10	10	12	14	16	17	18
EV breakdown	2011	2012	2013	2014	2015	2016	2017	2018e	2019e	2020e
Market cap. diluted (m)	na o1	na	560	539	626	580	461	654	654	654
Net IB debt Adj Market value of minority	-81 0	-63 0	-77 0	-75 0	-78 0	-77 0	-63 0	-71 0	-79 0	-85 0
Reversal of shares and participations	0	0	0	0	0	0	0	0	0	0
Reversal of conv. debt assumed equity	0	0	0	0	0	0	0	0	0	0
EV	na	na	484	464	547	503	398	583	575	569
Capital efficiency (%)	2011	2012	2013	2014	2015	2016	2017	2018e	2019e	2020e
Total assets turnover (%)	51.1	50.2	58.4	56.9	71.3	70.5	64.9	85.4	83.2	81.9
Capital invested turnover (%)	357.7	335.0	453.3	495.5	504.5	447.5	313.9	354.2	357.5	363.6
Capital employed turnover (%)	357.7	335.0	453.3	495.5	504.5	447.5	313.9	354.2	357.5	363.6
Inventories/sales (%)	7.6	9.2	7.6	6.8	5.5	5.8	6.5	5.7	6.5	6.8
Customer advances/sales (%)	0	0	0	0	0	0	0	0	0	0
Payables/sales (%)	14.4	12.9	14.6	17.0	14.9	16.5	15.7	11.9	13.7	14.5
Working capital/sales (%)	22.0	22.9	15.1	13.3	13.4	14.1	19.3	17.0	17.2	16.9
Financial risk and debt service	2011	2012	2013	2014	2015	2016	2017	2018e	2019e	2020e
Net debt/equity (%)	-86.4	-81.1	-90.3	-84.4	-84.0	-80.4	-73.2	-73.1	-74.3	-74.6
Net debt/market cap (%)	na	na	-16.5	-12.9	-12.5	-12.8	-11.9	-10.9	-12.0	-13.0
Equity ratio (%)	93.3	93.9	89.3	91.3	87.6	89.1	90.6	89.2	88.1	88.1
Net IB debt adj./equity (%)	-86. <i>4</i>	-81.1	-90.3	-84.4	-84.0	-80.4	-73.2	-73.1	-74.3	-74.6
Current ratio (%)	959.7	1,009.8	619.8	751.2	536.4	587.2	591.0	555.9	530.1	550.5
EBITDA/net interest (%)	2,540.0	-200.0	-4,050.0	-846.2	-458.7 271.1	4,566.7	high	2,384.8	high 201.6	high 104.7
Net IB debt/EBITDA (%) Interest cover (%)	-633.9 2,320.0	-3,160.0 -100.0	-944.4 -3,650.0	-678.2 -784.6	-371.1 -441.3	-281.0 4,400.0	-327.1 nm	-213.2 2,223.9	-201.6	-194.7 nm
microsi cover (70)	2,320.0	-100.0	-0,000.0	-704.0	-44 1.3	7,400.0	11111	۷,۷۷۵.۶	nm	nm

Valuation and Ratios (SEKm)	2011	2012	2013	2014	2015	2016	2017	2018e	2019e	2020e
Shares outstanding adj.	7	7	7	7	7	7	7	7	7	7
Fully diluted shares Adj	7	7	7	7	7	7	7	7	7	7
EPS	2.08	-0.53	1.14	1.75	3.62	3.78	2.62	4.33	5.09	5.71
Dividend per share Adj	1.0	1.0	1.2	2.2	3.5	4.0	2.8	3.9	4.6	5.0
EPS Adj	2.08	-0.53	1.14	1.75	3.62	3.78	2.62	4.33	5.09	5.71
BVPS	13.36	11.13	11.95	12.47	13.15	13.51	12.10	13.73	14.92	16.03
BVPS Adj	13.36	11.13	11.95	12.47	13.15	13.51	12.10	13.73	14.92	16.03
Net IB debt / share	-11.5	-9.0	-10.8	-10.5	-11.0	-10.9	-8.9	-10.0	-11.1	-12.0
Share price	na	na	79.00	76.00	88.25	81.75	65.00	92.20	92.20	92.20
Market cap. (m)	na	na	560	539	626	580	461	654	654	654
Valuation	2011	2012	2013	2014	2015	2016	2017	2018e	2019e	2020e
P/E	na	na	69.1	43.5	24.3	21.6	24.8	21.3	18.1	16.1
EV/sales	na	na	9.32	8.52	7.56	6.67	6.07	6.69	6.03	5.58
EV/EBITDA	na	na	59.7	42.2	25.9	18.3	20.7	17.4	14.8	13.1
EV/EBITA	na	na	66.2	45.5	27.0	19.0	22.5	18.7	15.9	14.1
EV/EBIT	na	na	66.2	45.5	27.0	19.0	22.5	18.7	15.9	14.1
Dividend yield (%)	na	na	1.5	2.9	4.0	4.9	4.2	4.2	5.0	5.4
FCF yield (%)	na	na	1.3	1.8	3.1	4.1	3.3	4.9	5.5	6.1
P/BVPS	na	na	6.61	6.10	6.71	6.05	5.37	6.72	6.18	5.75
P/BVPS Adj	na	na	6.61	6.10	6.71	6.05	5.37	6.72	6.18	5.75
P/E Adj	na	na	69.1	43.5	24.3	21.6	24.8	21.3	18.1	16.1
EV/EBITDA Adj	na	na	59.7	42.2	25.9	18.3	20.7	17.4	14.8	13.1
EV/EBITA Adj	na	na	66.2	45.5	27.0	19.0	22.5	18.7	15.9	14.1
EV/EBIT Adj	na	na	66.2	45.5	27.0	19.0	22.5	18.7	15.9	14.1
EV/cap. employed	na	na	59.0	33.6	36.7	26.7	17.3	22.3	21.1	19.7
Investment ratios	2011	2012	2013	2014	2015	2016	2017	2018e	2019e	2020e
Capex/sales	8.0	3.5	1.2	2.4	2.3	4.4	5.6	3.5	3.5	3.5
Capex/depreciation	36.4	160.0	75.0	162.5	212.5	330.0	246.7	134.6	116.7	116.7
Capex tangibles/tangible fixed assets	100.0	80.0	31.6	81.3	100.0	173.7	217.6	109.1	102.6	94.8
Capex intangibles/definite intangibles	nm									
Depreciation on intangibles/definite inta	nm									
Depreciation on tangibles/tangibles	275.0	50.0	42.1	50.0	47.1	52.6	88.2	81.1	87.9	81.2



Analyst certification

I/We, Emmi Ostlund, the author(s) of this report, certify that not withstanding the existence of any such potential conflicts of interests referred to below, the views expressed in this report accurately reflect my/our personal view about the companies and securities covered in this report.

Analyst valuation methods

ABG Sundal Collier analysts may publish valuation ranges for stocks covered under Company Sponsored Research. These valuation ranges rely on various valuation methods. One of the most frequently used methods is the valuation of a company by calculation of that company's discounted cash flow (DCF). Another valuation method is the analysis of a company's return on capital employed relative to its cost of capital. Finally, the analysts may analyse various valuation multiples (e.g. the P/E multiples and the EV/EBITDA multiples) relative to global industry peers. In special cases, particularly for property companies and investment companies, the ratio of price to net asset value is considered. Valuation ranges may be changed when earnings and cash flow forecasts are changed. They may also be changed when the underlying value of a company's assets changes (in the cases of investment companies, property companies or insurance companies) or when factors impacting the required rate of return change.

Important Company Specific Disclosure

The following disclosures relate to the relationship between ABG Sundal Collier and its affiliates and the companies covered by ABG Sundal Collier referred to in this research report.

Unless disclosed in this section, ABG Sundal Collier has no required regulatory disclosures to make in relation to an ownership position for the analyst(s) and members of the analyst's household, ownership by ABG Sundal Collier, ownership in ABG Sundal Collier by the company(ies) to whom the report(s) refer(s) to, market making, managed or co-managed public offerings, compensation for provision of certain services, directorship of the analyst, or a member of the analyst's household, or in relation to any contractual obligations to the issuance of this research report.

ABG Sundal Collier has undertaken a contractual obligation to issue this report and receives predetermined compensation from the company covered in this report.

ABG Sundal Collier is engaged in providing liquidity in SinterCast's securities at the time of this report's publication.

ABG Sundal Collier is not aware of any other actual, material conflicts of interest of the analyst or ABG Sundal Collier of which the analyst knows or has reason to know at the time of the publication of this report.

Production of report: 11/09/2018 13:24 CET.

All prices are as of market close on 10 September, 2018 unless otherwise noted.

Disclaimer

This document has been prepared by ABG Sundal Collier which is the marketing name referring to all or any of ABG Sundal Collier ASA, ABG Sundal Collier AB or ABG Sundal Collier Partners LLP and any of their affiliated or associated companies and their directors, officers, representatives and employees.

This research product is commissioned and paid for by the company covered in this report. As such, this report is deemed to constitute an acceptable minor non-monetary benefit (i.e. not investment research) as defined in MiFID II.

This research product has not been prepared in accordance with legal requirements designed to promote the independence of investment research and is not subject to any prohibition on dealing ahead of the dissemination.

This report is provided solely for the information and use of professional investors, who are expected to make their own investment decisions without undue reliance on this report. The information contained herein does not apply to, and should not be relied upon by, retail clients. This report is for distribution only under such circumstances as may be permitted by applicable law. Research reports prepared by ABG Sundal Collier are for information purposes only. ABG Sundal Collier accepts no liability whatsoever for any losses arising from any use of this report or its contents. This report is not to be used or considered as an offer to sell, or a solicitation of an offer to buy. The information herein has been obtained from, and any opinions herein are based upon, sources believed reliable, but ABG Sundal Collier makes no representation as to its accuracy or completeness and it should not be relied upon as such. All opinions and estimates herein reflect the judgment of ABG Sundal Collier on the date of this report and are subject to change without notice. Past performance is not indicative of future results.

This research report does not, and does not attempt to contain everything material that there is to be said about SinterCast.

The compensation of our research analysts is determined exclusively by research management and senior management, but not including investment banking management. Compensation is not based on specific investment banking revenues, however, it is determined from the profitability of the ABG Sundal Collier Group, which includes earnings from investment banking operations and other business. Investors should assume that ABG Sundal Collier is seeking or will seek investment banking or other business relationships with the companies in this report. The research analyst(s) responsible for the preparation of this report may interact with trading desk and sales personnel and other departments for the purpose of gathering, synthesizing and interpreting market information. From time to time, ABG Sundal Collier and its affiliates and any shareholders, directors, officers or employees thereof may (I) have a position in, or otherwise be interested in, any securities directly or indirectly connected to the subject of this report, or (II) perform investment banking or other services for, or solicit investment banking or other services from, a company mentioned in this report. ABG Sundal Collier relies on information barriers to control the flow of information contained in one or more areas of ABG Sundal Collier, into other areas, units, groups or affiliates of ABG Sundal Collier.

Norway: ABG Sundal Collier ASA is regulated by the Financial Supervisory Authority of Norway (Finanstilsynet); Sweden: ABG Sundal Collier AB is regulated by the Swedish Financial Supervisory Authority (Finansinspektionen); UK: This report is a communication made, or approved for communication in the UK, by ABG Sundal Collier Partners LLP, authorised and regulated by the Financial Conduct Authority in the conduct of its business. US: This report is being distributed in the United States in accordance with FINRA Rule 1050(f)(3)(B) by ABG Sundal Collier Inc., a FINRA member which accepts responsibility for its content. Research analysts are not registered/qualified as research analysts with FINRA or the NYSE, and are not associated persons of ABG Sundal Collier Inc. and therefore not subject to FINRA Rule 2241, the research analyst conflict rules. Research reports distributed in the U.S are intended solely for "major institutional investors", as defined under Rule 15a-6 of the Securities Exchange Act of 1934. Each U.S major institutional investor that receives a copy of this research report by its acceptance represents that it agrees it will not distribute this research report to any other person. Any U.S. major institutional investor receiving this report who wishes to effect

transactions in any securities referred to herein should contact ABG Sundal Collier Inc., not its affiliates. Further information on the securities referred to herein may be obtained from ABG Sundal Collier Inc., on request.

Singapore: This report is distributed in Singapore by ABG Sundal Collier Pte Ltd, which is not licensed under the Financial Advisers Act (Chapter 110 of Singapore). In Singapore, this report may only be distributed to institutional investors as defined in Section 4A(1)(c) of the Securities and Futures Act (Chapter 289 of Singapore) ("SFA"), and should not be circulated to any other person in Singapore.

This report may not be reproduced, distributed or published by any recipient for any purpose whatsoever without the prior written express permission of ABG Sundal Collier.

Additional information available upon request. If reference is made in this report to other companies and ABG Sundal Collier provides research coverage for those companies details regarding disclosures may be found on our website www.abgsc.com.

© Copyright 2018 ABG Sundal Collier ASA

ABGSC Research Department

Joint Global Head of Research

John Olaisen +47 22 01 61 87 Christer Linde +46 8 566 286 90

Head of Introduce /Company-sponsored research

Arash Hakimi Fard +46 8 566 286 35

Tel: +46 8 566 286 00

Fax: +46 8 566 286 01

Tel: +47 22 01 60 00 Fax: +47 22 01 60 60

Tel: +45 35 46 61 00

Fax: +45 35 46 61 10

Christer Lunde, Quant/Technical	Clein Kringhaug	+47 22 01 61 35 erg
Parel Laiberte 446 8 560 288 78 Peter Nystróm 477 220 16 0 98 Peter Nystróm 477 220 16 0 98 Peter Nystróm 477 220 16 10 98 Peter Nystróm 477 220 16 10 98 Peter Nystróm 477 220 16 10 76 Peter Nystróm	Glein Kringhaug	+47 22 01 61 35 erg
Darek Laiberte 448 8 566 286 78 Petter Nystrom 477 22 01 60 98 Petter Nystrom 477 22 01 60 98 Petter Nystrom 477 22 01 60 98 Petter Nystrom 477 22 01 61 87 Andrew Lichola 468 8 566 286 37 Andrew Lichola 468 8 566 286 37 Andrew Lichola 468 8 566 286 37 Andrew Lichola 468 8 566 286 387 Andrew Lichola 477 22 01 61 87 Andrew L	Glenn Kringhaug	+47 22 01 61 35 erg
Darek Laliberte 448 6 566 286 78 Petter Nyström 477 22 01 60 98 Petter Nyström 477 22 01 61 78 Autor Laliberte 468 556 286 74 Autor Laliberte 467 22 01 61 61 65 Autor Laliberte 468 556 286 74 Autor Laliberte 477 22 01 61 65 Autor Laliberte 477 22 01 61 67 Autor Laliberte 477 22 01 61	Clenn Kringhaug	+47 22 01 61 35 erg
Derek Lailbeite 448 8566 286 78 Beng Junassan 447 220 16 13 58 Beng Junassan 447 220 16 13 58 Beng Junassan 447 220 16 13 58 Capital Goods 448 8566 286 22 Kan Froetins Konjout-Pedersen 447 220 16 18 78 Andios Rubridgo 448 8566 286 22 Kan Froetins Konjout-Pedersen 447 220 16 18 78 Kan Bubbins 448 8566 286 91 78 Kan Bubbins 447 220 16 18 78 Kan Bubbins	Seen Kringhaug	+47 22 01 61 35 erg
Derest Lutilberte	Second	+47 22 01 61 35 erg
Derest Lutilberte	Second	+47 22 01 61 35 erg
Derek Laiblente	Clean Kringhaug	+47 22 01 61 35 erg
Perek Lailberte	Seen Kringhaug	+47 22 01 61 35 erg
Derek Lailberte	Glenn Kringhaug	+47 22 01 61 35 erg
Port Act	Selenn Kringhaug	+47 22 01 61 35 erg
Derek Laiberte	Glenn Kringhaug	+47 22 01 61 35 erg
Derek Lailberte 4-66 5-66 2-86 78 Bengt Jonassen 4-7 22 0 16 0 98 Bengt Jonassen 4-7 22 0 16 0 98 Bengt Jonassen 4-7 22 0 16 0 58 Bengt Jonassen 4-7 22 0 16 0 58 Bengt Jonassen 4-7 22 0 16 0 58 Bengt Jonassen 4-7 22 0 16 1 57 Anders Ibborg 4-68 5-66 2-86 2-2	Glenn Kringhaug	+47 22 01 61 35 erg
Derek Lailberte 44 f 22 0 1 6 0 98 Bengt Jonassen 44 7 22 0 1 6 0 38 Bengt Jonassen 44 7 22 0 1 6 0 38 Petter Nyström 47 22 0 1 6 1 36 Capital Goods 446 8 566 286 22 Aufer Bolder 447 22 0 1 6 1 87 Col OC Gederhölm 446 8 566 286 22 Karl Fredrik Schjøtt-Pedersen 47 22 0 1 6 1 87 Karl Bokvist 446 8 566 286 23 Oll Service Chemicals 447 22 0 1 6 1 37 Haakon Amundsen 447 22 0 1 6 1 38 Martin Melbye 447 22 0 1 6 1 35 Karl Fredrik Schjøtt-Pedersen 447 22 0 1 6 1 39 Bengt Jonassen 447 22 0 1 6 1 35 Karl Fredrik Schjøtt-Pedersen 447 22 0 1 6 1 39 Glenn Kringhaug 447 22 0 1 6 1 32 Karl Fredrik Schjøtt-Pedersen 447 22 0 1 6 1 39 Fetter Nyström 447 22 0 1 6 1 32 Karl Fredrik Schjøtt-Pedersen 447 22 0 1 6 1 39 Gonstruction & Real Estate Art 22 0 1 6 1 32 Karl Fredrik Schjøtt-Pedersen 447 22 0 1 6 1 39 Bengt Jonassen 447 22 0 1 6 1 62 Karl Fredrik Schjøtt-Pedersen 447 22 0 1 6 1 39 Lurik Louis Kinghagna 446 8 566 286 21 Karl Fredrik Schjøtt-Pedersen	Glenn Kringhaug	+47 22 01 61 35 erg
Derek Lailberte 446 18 566 286 78 Bengt Jonassen 447 22 01 60 98 Bengt Jonassen 447 22 01 60 38 Petter Nyström 47 22 01 61 37 Capital Goods 446 8 566 286 72 John Oliasen 47 22 01 61 87 Cholf Cederholm 446 8 566 286 22 Karl Fredrik Schjøtt-Pedersen 47 22 01 61 87 Karl Bokvist 446 8 566 286 23 Oli Service Chemicals 447 22 01 61 37 Haskon Amundsen 447 22 01 61 38 Bengt Jonassen 447 22 01 61 38 Haskon Amundsen 447 22 01 61 38 Bengt Jonassen 447 22 01 61 38 Karl Fredrik Schjøtt-Pedersen 447 22 01 61 38 Glenn Kinghaug 447 22 01 61 38 Karl Fredrik Schjøtt-Pedersen 447 22 01 61 39 Fredrik Njøttom 447 22 01 61 62 Online Gaming 447 22 01 61 38 Construction & Real Estate 45 25 586 286 21 Karl Erdrik Schjøtt-Pedersen 447 22 01 61 38 Being Jonassen 45 586 286 21 Karl Erdrik Schjøtt-Pedersen 447 22 01 61 38 Glenn Kinghaug 46 8 586 286 21 Karl Erdrik Schjøtt-Pedersen 447 22 01 61 38 Being Jonassen	Glenn Kringhaug +47 22 01 61 62 Pulp & Paper Laurits Louis Kjaergaard +45 35 46 30 12 Martin Melbye Consumer Goods Glenn Kringhau Øystein Elton L Andreas Lundberg +46 8 566 286 51 Øystein Elton L Petter Nyström +47 22 01 61 35 Renewable En Michael Vitfell-Rasmussen +45 35 46 30 16 Casper Blom Ludvig Kapanen +46 8 566 286 91 Petter Nyström Credit Research Retail Andreas Lundb Alexander Jost +47 22 01 60 88 Andreas Lundb Rikard Magnus Braaten +47 22 01 60 86 Ludvig Kapane Andreas Johannessen +47 22 01 60 31 Ludvig Kapane Haakon Amundsen +47 22 01 60 25 Seafood Eric Wahlström +46 8 566 286 25 Vidar Strat Financials Magnus Andersson +46 8 566 294 69 Andreas Lundb Mads Thinggaard +45 35 46 30 18 Michael Vitfell- Patrik Bjertalius +46 8 566 286 64 Victor Forssell Jones Bru Lien +47 22 01 61 16 Shipping & Tra	+47 22 01 61 35 erg
Derek Laliberte Bengt Jonassen 447 22 01 60 98 Petter Nystróm 447 22 01 61 98 Capital Goods 747 22 01 68 98 Petter Nystróm 47 22 01 61 83 Anders Idborg 446 8 566 286 72 Jonn Olaisen 47 22 01 61 87 Karl Bokvist 468 566 286 282 Karl Fredrik Schjett-Pedersen 47 22 01 61 87 Karl Bokvist Jonn Olaisen 47 22 01 61 87 Martin Melbye 47 22 01 61 37 Haakon Amundsen 47 22 01 61 92 Bengt Jonassen 47 22 01 61 37 Haakon Amundsen 47 22 01 61 92 Bengt Jonassen 47 22 01 61 32 Karl Fredrik Schjett-Pedersen 47 22 01 61 92 Bengt Jonassen 47 22 01 61 92 Karl Fredrik Schjett-Pedersen 47 22 01 61 92 Bengt Jonassen 47 22 01 61 92 Karl Fredrik Schjett-Pedersen 47 22 01 61 92 Glenn Kringhaug 47 22 01 61 92 Karl Fredrik Schjett-Pedersen 47 22 01 61 92 Bengt Jonassen 47 22 01 61 92 Karl Fredrik Schjett-Pedersen 47 22 01 61 92 Construction & Real Estate 468 8 566 286 281 Karl Fredrik Schjett-Pedersen 47 22 01 61 193 Bengt Jon	Separage	+47 22 01 61 35 erg
Derek Lailberte 448 8566 286 78 Bengt Jonassen 447 22 01 6 0 88 Bengt Jonassen 447 22 01 6 0 88 Bengt Jonassen 447 22 01 6 1 35 Bengt Jonassen 447 22 01 6 1 37 Anders Idborg 468 8566 286 24 John Olaisen 447 22 01 61 87 Arg 22 01 61 87	Selenn Kringhaug	+47 22 01 61 35 erg
Derek Lailberte	Signature Sign	+47 22 01 61 35 erg
Derek Lailberte	Sienn Kringhaug	+47 22 01 61 35 erg
Derek Laliberie	Selenn Kringhaug	+47 22 01 61 35 erg
Derek Laliberte	Services Services	+47 22 01 61 35 erg
Derek Laliberte	Glenn Kringhaug +47 22 01 61 62 Pulp & Paper Laurits Louis Kjaergaard +45 35 46 30 12 Martin Melbye Consumer Goods Glenn Kringhau Øystein Elton L Andreas Lundberg +46 8 566 286 51 Øystein Elton L Petter Nyström +47 22 01 61 35 Renewable En Michael Vitfell-Rasmussen +45 35 46 30 16 Casper Blom Ludvig Kapanen +46 8 566 286 91 Petter Nyström Credit Research Retail Andreas Lundb Alexander Jost +47 22 01 60 88 Andreas Lundb Rikard Magnus Braaten +47 22 01 60 31 Ludvig Kapane Andreas Johannessen +47 22 01 60 31 Ludvig Kapane Haakon Amundsen +47 22 01 60 25 Seafood Eric Wahlström +46 8 566 286 25 Vidar Strat Financials Services Magnus Andersson +46 8 566 294 69 Andreas Lundb Mads Thinggaard +45 35 46 30 18 Michael Vitfell-I Patrik Brattelius +46 8 566 286 64 Victor Forssell Jan Erik Gjerland +47 22 01 61 71 Ship	+47 22 01 61 35 erg
Derek Laliberte	Glenn Kringhaug +47 22 01 61 62 Pulp & Paper Laurits Louis Kjaergaard +45 35 46 30 12 Martin Melbye Consumer Goods Glenn Kringhau Øystein Elton L Andreas Lundberg +46 8 566 286 51 Øystein Elton L Petter Nyström +47 22 01 61 35 Renewable En Michael Vitfell-Rasmussen +45 35 46 30 16 Casper Blom Ludvig Kapanen +46 8 566 286 91 Petter Nyström Credit Research Retail Andreas Lundb Alexander Jost +47 22 01 60 88 Andreas Lundb Rikard Magnus Braaten +47 22 01 60 31 Andreas Lundb Haakon Amundsen +47 22 01 60 25 Seafood Eric Wahlström +46 8 566 286 25 Vidar Strat Financials Services Magnus Andersson +46 8 566 294 69 Andreas Lundb Mads Thinggaard +45 35 46 30 18 Michael Vitfell-I Patrik Brattelius +46 8 566 286 64 Victor Forssell Jan Erik Gjerland +47 22 01 61 71 Shipping & Tr. Dennis Anghele	+47 22 01 61 35 erg
Derek Lailberte 446 8 566 286 78 Bengt Jonassen 447 22 01 60 98 Petter Nyström 447 22 01 60 38 Capital Goods Oil & Gas John Olaisen 447 22 01 61 87 Anders Idborg 446 8 566 286 22 Karl Fredrik Schjøtt-Pedersen 447 22 01 61 87 Karl Bokvist 1468 8 566 286 33 Oil Cederholm 447 22 01 61 87 Karl Bokvist John Olaisen 447 22 01 61 87 Karl Bokvist John Olaisen 447 22 01 61 87 Karl Bokvist John Olaisen 447 22 01 61 87 Martin Melbye 447 22 01 63 37 Haakon Amundsen 447 22 01 61 98 Bengt Jonassen 447 22 01 61 35 Karl Fredrik Schjøtt-Pedersen 447 22 01 61 98 Petter Nyström 447 22 01 61 35 Karl Fredrik Schjøtt-Pedersen 447 22 01 61 95 Glenn Kringhaug 447 22 01 61 02 Rick Moberg 447 22 01 61 187 Tobias Kaj 448 8 566 286 28 21 Erik Moberg 447 22 01 61 111 Tobias Kaj 447 22 01 61 09 8 Stefan Knutsson 447 22 01 61 35 Bengt Jonassen 446 28 566 286 51 Pulp & Paper 44	Glenn Kringhaug +47 22 01 61 62 Pulp & Paper Laurits Louis Kjaergaard +45 35 46 30 12 Martin Melbye Consumer Goods Øystein Elton L Andreas Lundberg +46 8 566 286 51 Øystein Elton L Petter Nyström +47 22 01 61 35 Renewable En Michael Vitfell-Rasmussen +45 35 46 30 16 Casper Blom Ludvig Kapanen +46 8 566 286 91 Petter Nyström Credit Research Retail Andreas Lundb Alexander Jost +47 22 01 60 88 Andreas Lundb Rikard Magnus Braaten +47 22 01 60 31 Ludvig Kapane Andreas Johannessen +47 22 01 60 25 Seafood Eric Wahlström +46 8 566 286 25 Vidar Strat Financials Services Magnus Andersson +46 8 566 294 69 Andreas Lundb Mads Thinggaard +45 35 46 30 18 Michael Vitfell-I Patrik Brattelius +46 8 566 286 64 Victor Forssell Jan Erik Gjerland +47 22 01 61 16	+47 22 01 61 35 erg
Derek Lailberte	Glenn Kringhaug +47 22 01 61 62 Pulp & Paper Laurits Louis Kjaergaard +45 35 46 30 12 Martin Melbye Consumer Goods Øystein Elton L Andreas Lundberg +46 8 566 286 51 Øystein Elton L Petter Nyström +47 22 01 61 35 Renewable En Michael Vitfell-Rasmussen +45 35 46 30 16 Casper Blom Ludvig Kapanen +46 8 566 286 91 Petter Nyström Credit Research Retail Andreas Lundb Alexander Jost +47 22 01 60 88 Andreas Lundb Rikard Magnus Braaten +47 22 01 60 86 Ludvig Kapane Andreas Johannessen +47 22 01 60 31 Ludvig Kapane Haakon Amundsen +47 22 01 60 25 Seafood Eric Wahlström +46 8 566 286 25 Vidar Strat Financials Services Magnus Andersson +46 8 566 294 69 Andreas Lundb Mads Thinggaard +45 35 46 30 18 Michael Vitfell-I Patrik Brattelius +46 8 566 286 64 Victor Forssell	+47 22 01 61 35 erg
Derek Lailberte +48 8 566 286 78 ergt Jonassen H47 22 01 60 98 ergt Jonassen +47 22 01 60 98 ergt Jonassen +47 22 01 61 35 ergt Jonassen +47 22 01 61 35 ergt Jonassen +47 22 01 61 87 ergt Jonassen +47 22 01 61 88 ergt Jonassen +47 22 01 61 88 ergt Jonassen +47 22 01 61 88 ergt Jonassen +47 22 01 61 89 ergt Jonassen +47 22 01 61 62 ergt Jonassen +46 8 566 286 28 28 28 28 28 28 28 28 28 28 28 28 28	Glenn Kringhaug +47 22 01 61 62 Pulp & Paper Laurits Louis Kjaergaard +45 35 46 30 12 Martin Melbye Consumer Goods Øystein Elton L Andreas Lundberg +46 8 566 286 51 Øystein Elton L Petter Nyström +47 22 01 61 35 Renewable En Michael Vitfell-Rasmussen +45 35 46 30 16 Casper Blom Ludvig Kapanen +46 8 566 286 91 Petter Nyström Credit Research Retail Andreas Jost Andreas Jost Rikard Magnus Braaten +47 22 01 60 88 Andreas Lundb Andreas Johannessen +47 22 01 60 31 Ludvig Kapane Haakon Amundsen +47 22 01 60 25 Seafood Eric Wahlström +46 8 566 286 25 Vidar Strat Financials Services Magnus Andersson +46 8 566 294 69 Andreas Lundb Mads Thinggaard +45 35 46 30 18 Michael Vitfell-I	+47 22 01 61 35 erg
Derek Lailberte 448 8 566 286 78 https://doi.org/10.00000000000000000000000000000000000	Glenn Kringhaug +47 22 01 61 62 Pulp & Paper Laurits Louis Kjaergaard +45 35 46 30 12 Martin Melbye Consumer Goods Øystein Elton L Andreas Lundberg +46 8 566 286 51 Øystein Elton L Petter Nyström +47 22 01 61 35 Renewable En Michael Vitfell-Rasmussen +45 35 46 30 16 Casper Blom Ludvig Kapanen +46 8 566 286 91 Petter Nyström Credit Research Retail Andreas Lundb Alexander Jost +47 22 01 60 88 Andreas Lundb Rikard Magnus Braaten +47 22 01 60 31 Ludvig Kapane Andreas Johannessen +47 22 01 60 31 Ludvig Kapane Haakon Amundsen +47 22 01 60 25 Seafood Eric Wahlström +46 8 566 286 25 Vidar Strat Financials Services Magnus Andersson +46 8 566 294 69 Andreas Lundb	+47 22 01 61 35 erg
Derek Laliberte	Glenn Kringhaug +47 22 01 61 62 Pulp & Paper Laurits Louis Kjaergaard +45 35 46 30 12 Martin Melbye Consumer Goods Glenn Kringhau Øystein Elton L Andreas Lundberg +46 8 566 286 51 Øystein Elton L Petter Nyström +47 22 01 61 35 Renewable En Michael Vitfell-Rasmussen +45 35 46 30 16 Casper Blom Ludvig Kapanen +46 8 566 286 91 Petter Nyström Credit Research Retail Andreas Lundb Alexander Jost +47 22 01 60 88 Andreas Lundb Rikard Magnus Braaten +47 22 01 60 31 Andreas Lundb Haakon Amundsen +47 22 01 60 25 Seafood Eric Wahlström +46 8 566 286 25 Vidar Strat	+47 22 01 61 35 erg
Derek Laliberte +46 8 566 286 78 +47 22 01 60 98 Bengt Jonassen +47 22 01 61 35 Capital Goods Oil & Gas John Olaisen +47 22 01 61 85 Anders Idborg +46 8 566 286 22 +46 8 562 22 +46 8 74 (20 161 87) John Olaisen +47 22 01 61 85 Karl Bokwist +46 8 566 286 282 -46 86 33 Karl Fredrik Schjøtt-Pedersen +47 22 01 61 85 Chemicals Martin Melbye +47 22 01 61 37 Haakon Amundsen +47 22 01 61 36 Bengt Jonassen +47 22 01 61 35 Karl Fredrik Schjøtt-Pedersen +47 22 01 61 39 Petter Nyström +47 22 01 61 62 Karl Fredrik Schjøtt-Pedersen +47 22 01 61 39 Petter Nyström +47 22 01 61 35 Karl Fredrik Schjøtt-Pedersen +47 22 01 61 39 Petter Nyström +47 22 01 61 62 Karl Fredrik Schjøtt-Pedersen +47 22 01 61 62 Glenn Kringhaug +47 22 01 60 28 Karl Fredrik Schjøtt-Pedersen +47 22 01 61 13 Bengt Jonassen +46 8 566 286 21 Karl Fredrik Schjøtt-Pedersen +47 22 01 61 13 Glenn Kringhaug +47 22 01 60 98 Stefan Krutsson +46 8 566 286 87 Philip Hallberg<	Glenn Kringhaug +47 22 01 61 62 Pulp & Paper Laurits Louis Kjaergaard +45 35 46 30 12 Martin Melbye Consumer Goods Glenn Kringhau Øystein Elton L Andreas Lundberg +46 8 566 286 51 Øystein Elton L Petter Nyström +47 22 01 61 35 Renewable En Michael Vitfell-Rasmussen +45 35 46 30 16 Casper Blom Ludvig Kapanen +46 8 566 286 91 Petter Nyström Credit Research Retail Andreas Lundb Alexander Jost +47 22 01 60 88 Andreas Lundb Rikard Magnus Braaten +47 22 01 60 31 Ludvig Kapane Andreas Johannessen +47 22 01 60 25 Seafood Eric Wahlström +46 8 566 286 25 Vidar Strat	+47 22 01 61 35 erg +46 8 566 286 51 +46 8 566 286 91
Derek Laliberte Bengt Jonassen +46 8 566 286 78 +47 22 01 60 98 Bengt Jonassen +47 22 01 60 98 +47 22 01 61 35 Capital Goods -46 8 566 286 74 +46 8 566 286 22 +46 8 566 286 22 Karl Bokvist John Olaisen -47 22 01 61 85 +47 22 01 61 87 Clor Cederholm +46 8 566 286 22 +46 8 566 286 33 Karl Fredrik Schjøtt-Pedersen +47 22 01 61 65 Karl Bokvist -47 22 01 61 37 John Olaisen +47 22 01 61 85 Martin Melbye +47 22 01 61 35 Karl Fredrik Schjøtt-Pedersen +47 22 01 61 39 Petter Nyström +47 22 01 61 35 Karl Fredrik Schjøtt-Pedersen +47 22 01 61 39 Petter Nyström +47 22 01 61 35 Karl Fredrik Schjøtt-Pedersen +47 22 01 61 39 Petter Nyström +47 22 01 61 35 Karl Fredrik Schjøtt-Pedersen +47 22 01 61 39 Petter Nyström +47 22 01 61 35 Karl Fredrik Schjøtt-Pedersen +47 22 01 61 18 Tobias Kaj Frik Moberg +47 22 01 61 18 +47 22 01 61 18 Tobias Kaj Frik Moberg +46 8 566 286 87 +47 22 01 61 13 +47 22 01 61 13 Bengt Jonassen +47 22 01 60 28 Stefan Knutsson +47 8 566 286 87 +47 22 01 60 28 <td>Glenn Kringhaug +47 22 01 61 62 Pulp & Paper Laurits Louis Kjaergaard +45 35 46 30 12 Martin Melbye Consumer Goods Glenn Kringhau Øystein Elton L Andreas Lundberg +46 8 566 286 51 Øystein Elton L Petter Nyström +47 22 01 61 35 Renewable En Michael Vitfell-Rasmussen +45 35 46 30 16 Casper Blom Ludvig Kapanen +46 8 566 286 91 Petter Nyström Credit Research Retail Alexander Jost +47 22 01 60 88 Andreas Lundb Rikard Magnus Braaten +47 22 01 60 86 Ludvig Kapane Andreas Johannessen +47 22 01 60 25 Seafood</td> <td>+47 22 01 61 35 erg +46 8 566 286 51 +46 8 566 286 91</td>	Glenn Kringhaug +47 22 01 61 62 Pulp & Paper Laurits Louis Kjaergaard +45 35 46 30 12 Martin Melbye Consumer Goods Glenn Kringhau Øystein Elton L Andreas Lundberg +46 8 566 286 51 Øystein Elton L Petter Nyström +47 22 01 61 35 Renewable En Michael Vitfell-Rasmussen +45 35 46 30 16 Casper Blom Ludvig Kapanen +46 8 566 286 91 Petter Nyström Credit Research Retail Alexander Jost +47 22 01 60 88 Andreas Lundb Rikard Magnus Braaten +47 22 01 60 86 Ludvig Kapane Andreas Johannessen +47 22 01 60 25 Seafood	+47 22 01 61 35 erg +46 8 566 286 51 +46 8 566 286 91
Derek Laliberte +46 8 566 286 78 hengt Jonassen Bengt Jonassen +47 22 01 60 98 hengt Jonassen +47 22 01 61 35 hengt Jonassen +47 22 01 61 87 hengt Jonassen +47 22 01 61 37 hengt Jonassen +47 22 01 61 39 hengt Jonassen +47 22 01 61 62 hengt Jonassen +46 8 566 286 286 286 286 286 286 286 286 286 2	Glenn Kringhaug +47 22 01 61 62 Pulp & Paper Laurits Louis Kjaergaard +45 35 46 30 12 Martin Melbye Consumer Goods Glenn Kringhau Øystein Elton L Andreas Lundberg +46 8 566 286 51 Øystein Elton L Petter Nyström +47 22 01 61 35 Renewable En Michael Vitfell-Rasmussen +45 35 46 30 16 Casper Blom Ludvig Kapanen +46 8 566 286 91 Petter Nyström Credit Research Retail Andreas Lundb Alexander Jost +47 22 01 60 88 Andreas Lundb Rikard Magnus Braaten +47 22 01 60 81 Ludvig Kapane	+47 22 01 61 35 erg +46 8 566 286 51
Derek Laliberte +46 8 566 286 78 hengt Jonassen eft 7 22 01 60 98 hengt Jonassen +47 22 01 61 35 herter Nyström +47 22 01 61 87 herter Nyström +47 22 01 61 37 herter Nyström +47 22 01 61 37 herter Nyström +47 22 01 61 35 herter Nyström +47 22 01 61 62 herter Nyström +46 8 566 286 286 21 herter Nyström +47 22 01 61 62 herter Nyström +47 22 01 61 6	Glenn Kringhaug +47 22 01 61 62 Pulp & Paper Laurits Louis Kjaergaard +45 35 46 30 12 Martin Melbye Consumer Goods Glenn Kringhau Øystein Elton L Andreas Lundberg +46 8 566 286 51 Øystein Elton L Petter Nyström +47 22 01 61 35 Renewable En Michael Vitfell-Rasmussen +45 35 46 30 16 Casper Blom Ludvig Kapanen +46 8 566 286 91 Petter Nyström Credit Research Retail Alexander Jost +47 22 01 60 88 Andreas Lundb Rikard Magnus Braaten +47 22 01 60 86 Ludvig Kapane	+47 22 01 61 35 erg +46 8 566 286 51
Derek Laliberte #46 8 566 286 78 Bengt Jonassen Bengt Jonassen #47 22 01 60 98 Petter Nyström #47 22 01 60 98 Petter Nyström #47 22 01 60 35 Petter Nyström #47 22 01 61 87 Petter Nyström #47 22 01 61 61 87 Petter Nyström #47 22 01 61 65 Petter Nyström #47 22 01 61 65 Petter Nyström #47 22 01 61 87 Petter Nyström #47 22 01 61 37 Petter Nyström #47 22 01 61 37 Petter Nyström #47 22 01 61 35 Petter Nyström #47 22 01 61 35 Petter Nyström #47 22 01 61 35 Petter Nyström #47 22 01 61 62 Petter Nyström #47 22 01 60 98 Petter Nyström #47 22 01 60 26 Petter Nyström #47 22 01 60 26 Petter Nyström #47 22 01 60 26 Petter Nyström #47 22 01 60 38 Petter Nyström <td>Glenn Kringhaug +47 22 01 61 62 Pulp & Paper Laurits Louis Kjaergaard +45 35 46 30 12 Martin Melbye Consumer Goods Glenn Kringhau Andreas Lundberg +46 8 566 286 51 Øystein Elton L Petter Nyström +47 22 01 61 35 Renewable En Michael Vitfell-Rasmussen +45 35 46 30 16 Casper Blom Ludvig Kapanen +46 8 566 286 91 Petter Nyström Credit Research Retail Alexander Jost +47 22 01 60 88 Andreas Lundb Rikard Magnus Brasten +47 22 01 60 86 Andreas Lundb</td> <td>+47 22 01 61 35 erg +46 8 566 286 51</td>	Glenn Kringhaug +47 22 01 61 62 Pulp & Paper Laurits Louis Kjaergaard +45 35 46 30 12 Martin Melbye Consumer Goods Glenn Kringhau Andreas Lundberg +46 8 566 286 51 Øystein Elton L Petter Nyström +47 22 01 61 35 Renewable En Michael Vitfell-Rasmussen +45 35 46 30 16 Casper Blom Ludvig Kapanen +46 8 566 286 91 Petter Nyström Credit Research Retail Alexander Jost +47 22 01 60 88 Andreas Lundb Rikard Magnus Brasten +47 22 01 60 86 Andreas Lundb	+47 22 01 61 35 erg +46 8 566 286 51
Derek Laliberte +46 8 566 286 78 Bengt Jonassen +47 22 01 60 98 Petter Nyström +47 22 01 60 98 Petter Nyström +47 22 01 60 98 Petter Nyström +47 22 01 61 35 Petter Nyström +47 22 01 61 37 Petrer Nyström +47 22 01 61 65 Petrer Nyström +47 22 01 61 65 Petrer Nyström +47 22 01 61 37 Petrer Nyström +47 22 01 61 35 Petrer Nyström +47 22 01 61 35 Petrer Nyström +47 22 01 61 35 Petrer Nyström +47 22 01 61 62 Petrer Nyström +46 8 566 286 21 Petrer Nyström +46 8 566 286 87 Petrer Nyström +46 8 566 286 87 Petrer Nyström +46 8 566 286 87 Petrer Nyström +47 22 01 61 62 Petrer Nyström +47 22 01 61 62 Petrer Nyström +47 22 01 61 62 Petrer Nyström +47 22 01 61 37 Petrer Nyström +47 22 01 61 35 P	Glenn Kringhaug +47 22 01 61 62 Pulp & Paper Laurits Louis Kjaergaard +45 35 46 30 12 Martin Melbye Consumer Goods Glenn Kringhau Øystein Elton L Andreas Lundberg +46 8 566 286 51 Øystein Elton L Petter Nyström +47 22 01 61 35 Renewable En Michael Vitfell-Rasmussen +45 35 46 30 16 Casper Blom Ludvig Kapanen +46 8 566 286 91 Petter Nyström Credit Research Retail	+47 22 01 61 35
Derek Laliberte +46 8 566 286 78 Petter Nyström +47 22 01 60 98 Petter Nyström +47 22 01 60 98 Petter Nyström +47 22 01 61 35 Petter Nyström +47 22 01 61 87 Petter Nyström +47 22 01 61 87 Petter Nyström +47 22 01 61 37 Petter Nyström +47 22 01 61 35 Petter Nyström +47 22 01 61 35 Petter Nyström +47 22 01 61 35 Petter Nyström +47 22 01 61 62 Petter Nyström +46 8 566 286 286 286 286 286 286 286 286 286 2	Glenn Kringhaug +47 22 01 61 62 Pulp & Paper Laurits Louis Kjaergaard +45 35 46 30 12 Martin Melbye Consumer Goods Glenn Kringhau Andreas Lundberg +46 8 566 286 51 Øystein Elton L Petter Nyström +47 22 01 61 35 Renewable En Michael Vitfell-Rasmussen +45 35 46 30 16 Casper Blom Ludvig Kapanen +46 8 566 286 91 Petter Nyström	
Derek Laliberte #46 8 566 286 78 eten ly Jonassen Bengt Jonassen #47 22 01 60 98 Hetter Nyström #47 22 01 60 98 #47 22 01 61 35 Capital Goods Joln Olaisen #47 22 01 61 87 #47 22 01 61 87 #47 22 01 61 87 #47 22 01 61 87 #47 22 01 61 87 #47 22 01 61 87 #47 22 01 61 87 #47 22 01 61 87 #47 22 01 61 87 #47 22 01 61 87 #47 22 01 61 87 #47 22 01 61 87 #47 22 01 61 87 #47 22 01 61 87 #47 22 01 61 87 #47 22 01 61 87 #47 22 01 61 87 #48 8 566 286 286 28 #47 22 01 61 37 #48 8 560 286 28 #47 22 01 61 35 #47 22 01 61 35 #47 22 01 61 35 #47 22 01 61 35 #47 22 01 61 35 #47 22 01 61 62 #47 22 01 61 62 #47 22 01 61 62 #47 22 01 61 62 #47 22 01 61 11 #48 8 566 286 28 #47 22 01 61 35 #48 8 566 286 28 #48 8 566 286 28 #48 8 566 286 28 #48 8 566 286 28 #48 8 566 286 28 #48 8 566 286 28 #48 8 566 286 28 #48 8 566 286 28 #48 8 566 286 28 #48 8 566 286 28 #48 8 566 286 28 #48 8 566 286 28 #48 8 566 286 28 #48 8 566 286 28 #48 8 566 286 28 #48 8 566 286 28 #48 8 566 286 28 #48 8 566 286 28 #48 8 566 286 28	Glenn Kringhaug +47 22 01 61 62 Pulp & Paper Laurits Louis Kjaergaard +45 35 46 30 12 Martin Melbye Consumer Goods Glenn Kringhau Øystein Elton L Andreas Lundberg +46 8 566 286 51 Øystein Elton L Petter Nyström +47 22 01 61 35 Renewable En Michael Vitfell-Rasmussen +45 35 46 30 16 Casper Blom	
Derek Laliberte #46 8 566 286 78 #47 22 01 60 98 Bengt Jonassen #47 22 01 60 98 #47 22 01 60 98 Capital Goods Oil & Gas Anders Idborg #46 8 566 286 74 #46 8 566 286 22 #46 8 566 286 22 *46 8 760 866 286 22 *46 8 760 866 286 22 *46 8 760 866 286 22 *46 8 760 866 286 28 8 87 8 8 760 866 286 28 8 87 8 8 760 866 286 33 Cil Service #47 22 01 61 65 8 760 86 8 760 86 8 760 86 8 760 86 8 760 86 8 760 86 8 760 86 8 760 86 8 760 86 8 760 86 8 760 86 8 760 86 8 760 8 760 8	Glenn Kringhaug +47 22 01 61 62 Pulp & Paper Laurits Louis Kjaergaard +45 35 46 30 12 Martin Melbye Consumer Goods Glenn Kringhau Øystein Elton L Andreas Lundberg +46 8 566 286 51 Øystein Elton L Petter Nyström +47 22 01 61 35 Renewable En Michael Vitfell-Rasmussen +45 35 46 30 16 Casper Blom	+45 35 46 30 15
Derek Laliberte #46 8 566 286 78 bengt Jonassen Bengt Jonassen #47 22 01 60 98 bengt Jonassen #47 22 01 61 35 bengt Jonassen #47 22 01 61 35 bengt Jonassen #47 22 01 61 35 bengt Jonassen #47 22 01 61 87 bengt Jonassen #47 22 01 61 37 bengt Jonassen #47 22 01 61 37 bengt Jonassen #47 22 01 61 37 bengt Jonassen #47 22 01 61 35 bengt Jonassen #47 22 01 61 62 bengt Jonassen #47 22 01 61 61 51 bengt Jonassen #47 22 01 61 61 61 bengt Jonassen #48 8 566 286 87 bengt Jonassen #48 8 566 286 68 67 bengt Jonassen #48 8 566 286 51 bengt Jonassen <	Glenn Kringhaug +47 22 01 61 62 Pulp & Paper Laurits Louis Kjaergaard +45 35 46 30 12 Martin Melbye Consumer Goods Glenn Kringhau Øystein Elton L Andreas Lundberg +46 8 566 286 51 Øystein Elton L Petter Nyström +47 22 01 61 35 Renewable En	
Derek Laliberte +46 8 566 286 78 Bengt Jonassen +47 22 01 60 98 Bengt Jonassen +47 22 01 60 98 Petter Nyström +47 22 01 60 98 Capital Goods Oil & Gas Anders Idborg +46 8 566 286 74 John Olaisen +47 22 01 61 87 Olof Cederholm +46 8 566 286 22 Karl Fredrik Schjøtt-Pedersen +47 22 01 61 87 Karl Bokvist Oil Service Chemicals Oil Service Martin Melbye +47 22 01 61 37 Haakon Amundsen +47 22 01 60 25 Bengt Jonassen +47 22 01 61 35 Karl Fredrik Schjøtt-Pedersen +47 22 01 61 39 Petter Nyström +47 22 01 61 62 Karl Fredrik Schjøtt-Pedersen +47 22 01 61 63 Glenn Kringhaug +47 22 01 61 62 Karl Fredrik Schjøtt-Pedersen +47 22 01 61 65 Online Gaming Aksel Øverland Engebakken +47 22 01 61 11 +46 8 566 286 21 Bengt Jonassen +46 8 566 286 286 566 286 37 +46 8 566 286 286 566 286 37 Phillip Hallberg +46 8 566 286 286 566 286 286 5	Glenn Kringhaug +47 22 01 61 62 Pulp & Paper Laurits Louis Kjaergaard +45 35 46 30 12 Martin Melbye Consumer Goods Andreas Lundberg +46 8 566 286 51 Pulp & Paper Martin Melbye Glenn Kringhau Øystein Elton L	ergy
Derek Laliberte +46 8 566 286 78 Bengt Jonassen +47 22 01 60 98 Bengt Jonassen +47 22 01 60 98 Petter Nyström +47 22 01 60 98 Capital Goods Anders Idborg +46 8 566 286 74 John Olaisen +47 22 01 61 87 Olof Cederholm +46 8 566 286 22 Karl Fredrik Schjøtt-Pedersen +47 22 01 61 65 Karl Bokvist 0il Service John Olaisen +47 22 01 61 87 Martin Melbye 147 22 01 61 37 Haakon Amundsen 147 22 01 61 87 Bengt Jonassen 147 22 01 60 98 Lukas Daul 147 22 01 61 39 Petter Nyström 147 22 01 61 35 Karl Fredrik Schjøtt-Pedersen 147 22 01 61 39 Petter Nyström 147 22 01 61 62 Martin Melbye 147 22 01 61 61 Construction & Real Estate Aksel Øverland Engebakken 147 22 01 61 11 Tobias Kaj 146 8 566 286 21 Erik Moberg 146 8 566 286 87 Philip Hallberg 146 8 566 286 95 Hulka Shaper 146 8 566 286 95 Glenn Kringhaug 147 22 01 61 62 Pulp & Paper Laurits Louis Kjaergaard 147 22 01 61 62 Pulp (Westin Eller) Ledraard 147 22 01 61 61 37	Glenn Kringhaug +47 22 01 61 62 Pulp & Paper Laurits Louis Kjaergaard +45 35 46 30 12 Martin Melbye Consumer Goods Glenn Kringhau	ouguard 147 22 01 00 20
Derek Laliberte +46 8 566 286 78 Bengt Jonassen +47 22 01 60 98 Bengt Jonassen +47 22 01 60 98 Petter Nyström +47 22 01 61 35 Capital Goods Anders Idborg +46 8 566 286 74 John Olaisen +47 22 01 61 87 Olof Cederholm +46 8 566 286 22 Karl Fredrik Schjøtt-Pedersen +47 22 01 61 87 Karl Bokvist -46 8 566 286 33 Oil Service Obn Olaisen +47 22 01 61 87 Martin Melbye +47 22 01 61 37 Haakon Amundsen +47 22 01 60 25 Bengt Jonassen +47 22 01 61 35 Karl Fredrik Schjøtt-Pedersen +47 22 01 61 39 Petter Nyström +47 22 01 61 35 Karl Fredrik Schjøtt-Pedersen +47 22 01 61 65 Glenn Kringhaug +47 22 01 61 62 Karl Fredrik Schjøtt-Pedersen +47 22 01 61 11 Tobias Kaj +46 8 566 286 21 Erik Moberg +46 8 566 286 87 Bengt Jonassen +47 22 01 60 98 Stefan Knutsson +46 8 566 286 37 Philip Hallberg +46 8 566 286 95 Frik Moberg +46 8 566 286 37 Glenn Kringhaug +47 22 01 61 62 Pulp & Paper Laurits Louis Kjaergaard +	Glenn Kringhaug +47 22 01 61 62 Pulp & Paper Laurits Louis Kjaergaard +45 35 46 30 12 Martin Melbye	-
Derek Laliberte +46 8 566 286 78 Bengt Jonassen +47 22 01 60 98 Bengt Jonassen +47 22 01 60 98 Petter Nyström +47 22 01 60 98 Capital Goods Dil & Gas Anders Idborg +46 8 566 286 74 John Olaisen +47 22 01 61 87 Olof Cederholm +46 8 566 286 22 Karl Fredrik Schjøtt-Pedersen +47 22 01 61 65 Karl Bokvist -46 8 566 286 33 Oil Service Oli Service Martin Melbye +47 22 01 61 37 Haakon Amundsen +47 22 01 60 25 Bengt Jonassen +47 22 01 61 35 Karl Fredrik Schjøtt-Pedersen +47 22 01 61 39 Petter Nyström +47 22 01 61 62 Karl Fredrik Schjøtt-Pedersen +47 22 01 61 65 Construction & Real Estate Online Gaming Construction & Real Estate Aksel Øverland Engebakken +47 22 01 61 11 Tobias Kaj +46 8 566 286 21 Erik Moberg +46 8 566 286 37 Bengt Jonassen +47 22 01 60 98 Erik Moberg +46 8 566 286 37 Philip Hallberg +46 8 566 286 95 Fulp & Paper	Glenn Kringhaug +47 22 01 61 62 Pulp & Paper	
Derek Laliberte +46 8 566 286 78 bengt Jonassen Bengt Jonassen +47 22 01 60 98 bengt Jonassen +47 22 01 61 35 bengt Jonassen +47 22 01 61 35 bengt Jonassen +47 22 01 61 35 bengt Jonassen +47 22 01 61 87 bengt Jonassen +47 22 01 61 37 bengt Jonassen +47 22 01 60 98 bengt Jonassen +47 22 01 60 98 bengt Jonassen +47 22 01 61 35 bengt Jonassen +47 22 01 61 35 bengt Jonassen +47 22 01 61 35 bengt Jonassen +47 22 01 61 62 bengt Jonassen +47 22 01 61 62 bengt Jonassen +47 22 01 61 62 bengt Jonassen +47 22 01 61 61 37 bengt Jonassen +47 22 01 61 61 35 bengt Jonassen +47 22 01 61 65 bengt Jonassen +47 22 01 61 62 bengt Jonassen +47 22 01 61 65 bengt Jonassen +47 22 01 61 65 bengt Jonassen +47 22 01 61 11 bengt Jonassen +46 8 566 286 21 bengt Jonassen +46 8 566 286 95 bengt Jonassen +46	47.00.04.04.00	+47 22 01 61 37
Derek Laliberte +46 8 566 286 78 Bengt Jonassen +47 22 01 60 98 Bengt Jonassen +47 22 01 60 98 Petter Nyström +47 22 01 61 35 Capital Goods Oil & Gas Anders Idborg +46 8 566 286 74 John Olaisen +47 22 01 61 87 Olof Cederholm +46 8 566 286 22 Karl Fredrik Schjøtt-Pedersen +47 22 01 61 65 Karl Bokvist -46 8 566 286 33 Oil Service Okmicals Martin Melbye +47 22 01 61 37 Haakon Amundsen +47 22 01 60 25 Bengt Jonassen +47 22 01 60 98 Lukas Daul +47 22 01 61 39 Petter Nyström +47 22 01 61 35 Karl Fredrik Schjøtt-Pedersen +47 22 01 61 65 Glenn Kringhaug +47 22 01 61 62 Online Gaming Construction & Real Estate Aksel Øverland Engebakken +47 22 01 61 11 Tobias Kaj +46 8 566 286 21 Erik Moberg +46 8 566 286 37 Bengt Jonassen +47 22 01 60 98 Stefan Knutsson +46 8 566 286 37		
Derek Laliberte +46 8 566 286 78 Bengt Jonassen +47 22 01 60 98 Bengt Jonassen +47 22 01 60 98 Petter Nyström +47 22 01 61 35 Capital Goods Dil & Gas Anders Idborg +46 8 566 286 74 John Olaisen +47 22 01 61 87 Olof Cederholm +46 8 566 286 22 Karl Fredrik Schjøtt-Pedersen +47 22 01 61 87 Karl Bokvist +46 8 566 286 33 Oil Service Chemicals John Olaisen +47 22 01 61 87 Martin Melbye +47 22 01 61 37 Haakon Amundsen +47 22 01 60 25 Bengt Jonassen +47 22 01 60 98 Lukas Daul +47 22 01 61 39 Petter Nyström +47 22 01 61 35 Karl Fredrik Schjøtt-Pedersen +47 22 01 61 65 Glenn Kringhaug +47 22 01 61 62 Karl Fredrik Schjøtt-Pedersen +47 22 01 61 11 Construction & Real Estate Aksel Øverland Engebakken +47 22 01 61 11 Tobias Kaj +46 8 566 286 21 Erik Moberg +46 8 566 286 28	Sielan Knuisso	n +46 8 566 286 37
Derek Laliberte +46 8 566 286 78 Bengt Jonassen +47 22 01 60 98 Bengt Jonassen +47 22 01 60 98 Petter Nyström +47 22 01 61 35 Capital Goods Dil & Gas Anders Idborg +46 8 566 286 74 John Olaisen +47 22 01 61 87 Olof Cederholm +46 8 566 286 22 Karl Fredrik Schjøtt-Pedersen +47 22 01 61 65 Karl Bokvist +46 8 566 286 33 Oil Service Chemicals John Olaisen +47 22 01 61 87 Martin Melbye +47 22 01 61 37 Haakon Amundsen +47 22 01 60 25 Bengt Jonassen +47 22 01 60 98 Lukas Daul +47 22 01 61 39 Petter Nyström +47 22 01 61 35 Karl Fredrik Schjøtt-Pedersen +47 22 01 61 65 Glenn Kringhaug +47 22 01 61 62 Online Gaming Construction & Real Estate Aksel Øverland Engebakken +47 22 01 61 11	Renat longsen +47 22 01 60 98	
Derek Laliberte +46 8 566 286 78 Bengt Jonassen +47 22 01 60 98 Bengt Jonassen +47 22 01 60 98 Petter Nyström +47 22 01 61 35 Capital Goods Oil & Gas Anders Idborg +46 8 566 286 74 John Olaisen +47 22 01 61 87 Olof Cederholm +46 8 566 286 22 Karl Fredrik Schjøtt-Pedersen +47 22 01 61 65 Karl Bokvist +46 8 566 286 33 Oil Service Chemicals John Olaisen +47 22 01 61 87 Martin Melbye +47 22 01 61 37 Haakon Amundsen +47 22 01 60 25 Bengt Jonassen +47 22 01 60 98 Lukas Daul +47 22 01 61 39 Petter Nyström +47 22 01 61 35 Karl Fredrik Schjøtt-Pedersen +47 22 01 61 65 Glenn Kringhaug +47 22 01 61 62 Online Gaming	Tobias Kai +46.8 566 286 21 Aksel Øverland	-
Derek Laliberte +46 8 566 286 78 Bengt Jonassen +47 22 01 60 98 Bengt Jonassen +47 22 01 60 98 Petter Nyström +47 22 01 61 35 Capital Goods Dil & Gas Anders Idborg +46 8 566 286 74 John Olaisen +47 22 01 61 87 Olof Cederholm +46 8 566 286 22 Karl Fredrik Schjøtt-Pedersen +47 22 01 61 65 Karl Bokvist +46 8 566 286 33 Oil Service Chemicals John Olaisen +47 22 01 61 87 Martin Melbye +47 22 01 61 37 Haakon Amundsen +47 22 01 60 25 Bengt Jonassen +47 22 01 60 98 Lukas Daul +47 22 01 61 39 Petter Nyström +47 22 01 61 35 Karl Fredrik Schjøtt-Pedersen +47 22 01 61 65 Glenn Kringhaug +47 22 01 61 62 47 22 01 61 65	Construction & Real Estate	•
Derek Laliberte +46 8 566 286 78	Glenn Kringhaug +47 22 01 61 62	
Derek Laliberte +46 8 566 286 78 Bengt Jonassen +47 22 01 60 98 Bengt Jonassen +47 22 01 60 98 Petter Nyström +47 22 01 61 35 Capital Goods Anders Idborg +46 8 566 286 74 John Olaisen +47 22 01 61 87 Olof Cederholm +46 8 566 286 22 Karl Fredrik Schjøtt-Pedersen +47 22 01 61 65 Karl Bokvist -46 8 566 286 33 Oil Service Chemicals John Olaisen +47 22 01 61 87 Martin Melbye +47 22 01 61 37 Haakon Amundsen +47 22 01 60 25	Detter Nuctrim	
Derek Laliberte +46 8 566 286 78 Bengt Jonassen +47 22 01 60 98 Bengt Jonassen +47 22 01 60 98 Petter Nyström +47 22 01 61 35 Capital Goods Oil & Gas Anders Idborg +46 8 566 286 74 John Olaisen +47 22 01 61 87 Olof Cederholm +46 8 566 286 22 Karl Fredrik Schjøtt-Pedersen +47 22 01 61 65 Karl Bokvist Oil Service Chemicals John Olaisen +47 22 01 61 87	Panet Inneces	
Derek Laliberte +46 8 566 286 78 Bengt Jonassen +47 22 01 60 98 Bengt Jonassen +47 22 01 60 98 Petter Nyström +47 22 01 61 35 Capital Goods Oil & Gas Anders Idborg +46 8 566 286 74 John Olaisen +47 22 01 61 87 Olof Cederholm +46 8 566 286 22 Karl Fredrik Schjøtt-Pedersen +47 22 01 61 65 Karl Bokvist +46 8 566 286 33 Oil Service	Mantin Mallace . 47 00 04 04 07	
Derek Laliberte +46 8 566 286 78 Bengt Jonassen +47 22 01 60 98 Petter Nyström +47 22 01 61 35 Capital Goods Oil & Gas Anders Idborg +46 8 566 286 74 John Olaisen +47 22 01 61 87 Olof Cederholm +46 8 566 286 22 Karl Fredrik Schjøtt-Pedersen +47 22 01 61 65 Karl Bokvist +46 8 566 286 33	Observiced	±47 22 01 61 87
Derek Laliberte +46 8 566 286 78 Bengt Jonassen +47 22 01 60 98 Bengt Jonassen +47 22 01 60 98 Petter Nyström +47 22 01 61 35 Capital Goods Oil & Gas Anders Idborg +46 8 566 286 74 John Olaisen +47 22 01 61 87 Olof Cederholm +46 8 566 286 22 Karl Fredrik Schjøtt-Pedersen +47 22 01 61 65		
Derek Laliberte +46 8 566 286 78 Bengt Jonassen +47 22 01 60 98 Bengt Jonassen +47 22 01 60 98 Petter Nyström +47 22 01 61 35 Capital Goods Oil & Gas Anders Idborg +46 8 566 286 74 John Olaisen +47 22 01 61 87	Tail Floating Co	njøtt-Pedersen +47 22 01 61 65
Derek Laliberte +46 8 566 286 78 Bengt Jonassen +47 22 01 60 98 Bengt Jonassen +47 22 01 60 98 Petter Nyström +47 22 01 61 35 Capital Goods Oil & Gas	9	+47 22 01 61 87
Derek Laliberte +46 8 566 286 78 Bengt Jonassen +47 22 01 60 98 Bengt Jonassen +47 22 01 60 98 Petter Nyström +47 22 01 61 35		
Derek Laliberte +46 8 566 286 78 Bengt Jonassen +47 22 01 60 98		
Christer Linde, Quant/Technical +46 8 566 286 90 Martin Melhye +47 22 01 61 37		
Strategy Metals & Mining		-

ABG Sundal Collier 13 11 September 2018

Tel: +44 20 7905 5600 Fax: +44 20 7905 5601

Germany Tel +49 69 96 86 96 0

Fax +49 69 96 86 96 99

Tel. +1 212 605 3800

Fax. +1 212 605 3801

#40-07, Singapore 049315 Tel +65 6808 6082